

Julieta Hernández Rodríguez



CONTENTS		
		E
	INTRODUCTION	page 3
	LETTER TO THE FAMILY	page 3
	VISUAL MAP	page 4
	HELLO AGAIN!	page 6
	TRANSPORT	page 8
	PETS	page 10
	CLOTHES	page 12
	ROOMS	page 14
	MEALS	page 16
	ACTIVITIES	page 18
	IN TOWN	page 20
	ON THE FARM	page 22
(Like P)	MINI FUN TOWN	page 24
C.		
2		

About the booklet

Guess What! Home Booklet has interesting and fun activities, including cross-curricular topics (CLIL), designed to encourage children's curiosity about the world, while they learn to communicate in English. It also provides opportunities for children to develop their social skills by exploring values and emotions, as well as the basic competences necessary in Primary Education, following the National Curriculum for the teaching of English in Spanish primary schools.

The characters

In Levels 1 and 2 the units are based around the Fun Family. They introduce the unit to the children by asking them to find a hidden object.



Common European Framework and Cambridge English

Guess What! Home Booklet has been written to coincide with the Common Reference Levels of the Common European Framework (CEF), and with the three levels of Cambridge English: Young Learners.

GUESS WHAT! LEVELS	COMMON REFERENCE LEVELS OF THE COMMON EUROPEAN FRAMEWORK (CEF)	CAMBRIDGE ENGLISH: YOUNG LEARNERS
1, 2 and 3	Towards Level A1	Cambridge English: Starters
4, 5 and part of 6	Level A1	Cambridge English: Movers
6	Towards Level A2	Cambridge English: Flyers

For further information, please see: www.cambridgeenglish.org

LETTER TO THE FAMILY

Dear Family,

Welcome to **Guess What! Home Booklet**, the games booklet for you and your child to revise English in a fun way at home, and to show you what your child has learnt in class. The booklet is organised into nine different topics.

We invite you to take part in your child's experience of learning English. You don't need to have a good level of English to do this. It is your support and enthusiasm that will keep your child motivated.

You can find this letter translated into different languages and the answer key to the *Guess What! Home Booklet* here: <u>www.cambridge.es/guesswhat</u>

We hope you and your child have fun in English with Guess What! Home Booklet!

Your child's English teacher



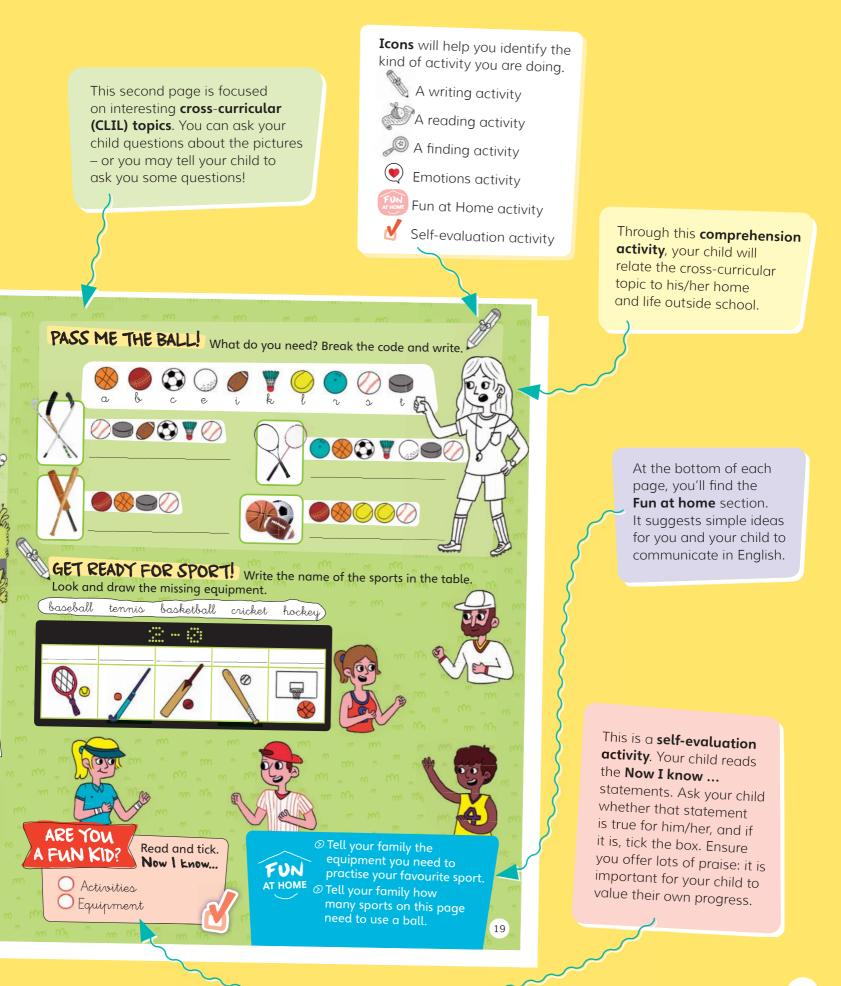
At the beginning of each unit, your child is asked to find a **hidden object** somewhere in the double-page. When he/she finds it, he/she goes to the **Mini Fun Town** (page 24) at the back, finds it and circles it in the picture and writes the word. Enjoy the unit **poem** at home with this activity. Your child reads the poem and does the activity.

This activity practises **vocabulary and grammar**.

After finishing the activity, encourage your child to read out his/her answers. You can also ask him/her questions, or encourage him/her to say sentences about themselves, as appropriate.

This activity recaps on different **emotions**. Your child will do it with the 'help' of a friendly alien called **Alan**. Ask your child to show you his/her answers. You can also talk about situations when your child may feel that emotion, and positive ways to handle it.


















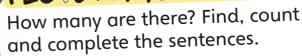




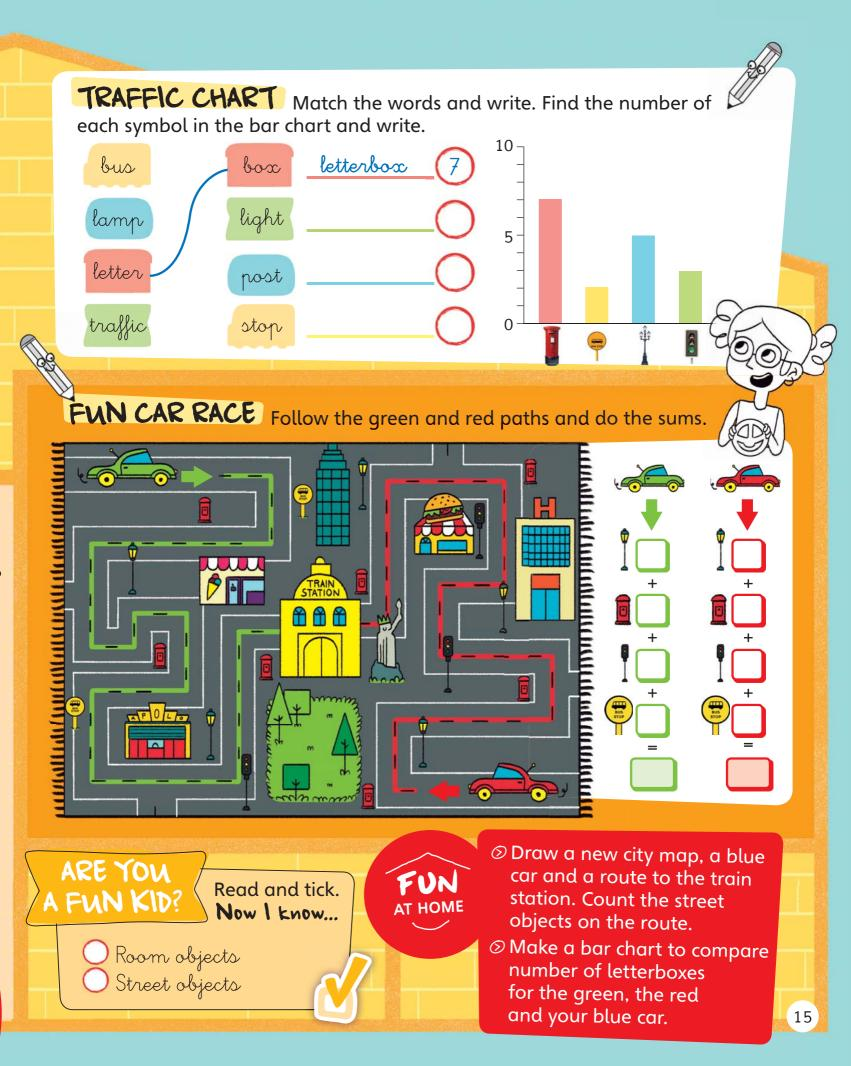




VI LOVE MY PLAYHOUSE





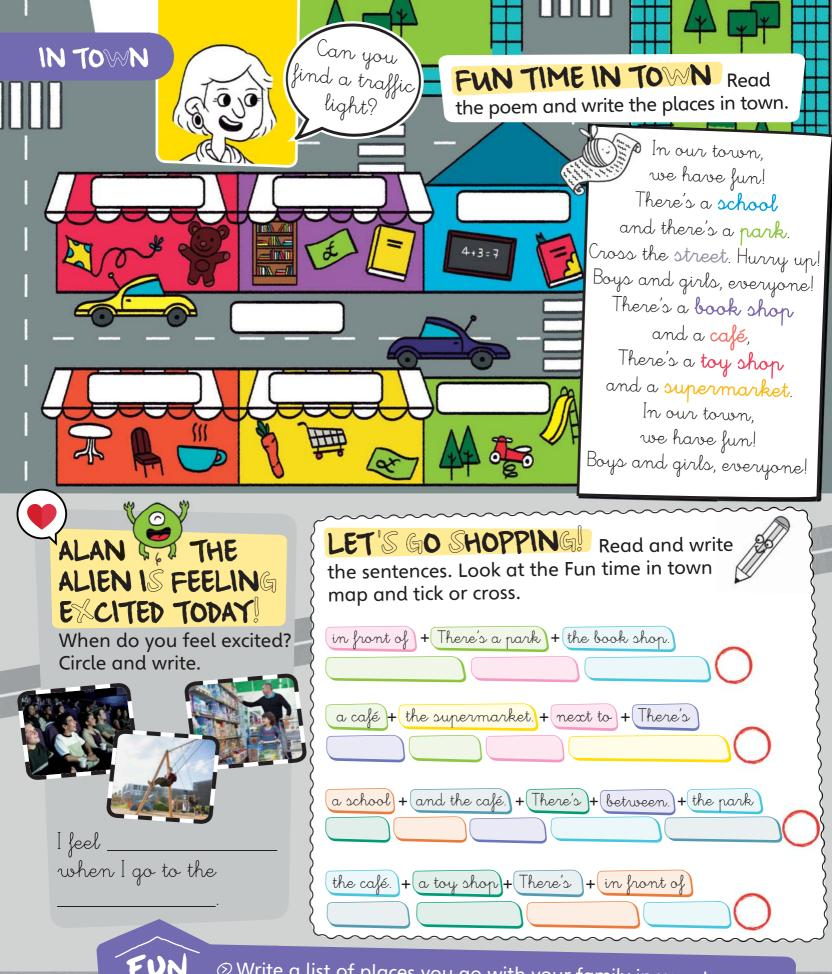












Write a list of places you go with your family in your town.
Draw a map of your street and write the names of the places.

